

TIA/EIA-485 and M-LVDS, Power and Speed Comparison

Chris Sterzik

Interface Products

ABSTRACT

This document includes 3.3 V RS-485 and 3.3 V M-LVDS test data to demonstrate that M-LVDS provides low power multipoint operation and faster signaling rates (speeds) than RS-485.

Multipoint is a bus configuration with multiple drivers and receivers present, as shown in Figure 1. An example of a differential multipoint standard is TIA/EIA-485 (RS-485). RS-485 is an established standard and is used in industrial, automotive, telecom, computer, and many other applications. The benefits of RS-485 include high-common mode range, high differential output signal, and the capability to drive beyond 1 km. All of these benefits lend RS-485 to applications where noise margin and distance are significant factors.

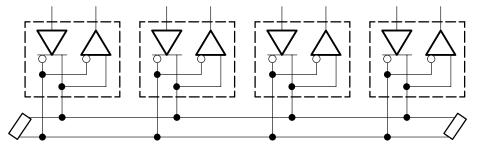


Figure 1. Multipoint Architecture

Another example of differential multipoint operation is the new M-LVDS standard, TIA/EIA-899 Electrical Characteristics of Multipoint-LVDS (M-LVDS) Interface Circuits for Multipoint Data Interchange. The M-LVDS standard is an extension of LVDS technology into the multipoint environment, providing support for speeds (signaling rates) up to 500Mbps. Devices compliant with the M-LVDS standard do not provide as much noise immunity as RS-485, but these devices can provide signaling rates that exceed RS-485 capabilities. In addition to the increased signaling rate, M-LVDS also provides multipoint operation with less power consumption than RS-485.

Figure 2 shows the power advantage the SN65MLVD200 3.3V M-LVDS transceiver has over a 3.3V RS-485 transceiver, the MAX 3485E, for the setup in Figure 3. Both devices are 3.3-V devices in the standard SN75176 footprint. Supply current measurements were taken at different signaling rates with both the receiver and driver enabled in order to calculate power. Figure 2 also shows that the M-LVDS device has a considerably higher maximum signaling rate than the RS–485 part; 100Mbps¹ compared to 20Mbps.

While TIA/EIA-485 is better suited for longer distance applications, M-LVDS provides true multipoint solutions with less power usage at greater speeds. The lower operating voltages of M-LVDS are the reason for the lower power consumption but also the reason for the restriction to shorter distances where noise coupling and differential attenuation through the interconnect media are lower.

¹ The 200Mbps M-LVDS devices, SN65MLVD201 and SN65MVLD203, can be found in the SN65MLVDS20x data sheet, SLLA463.

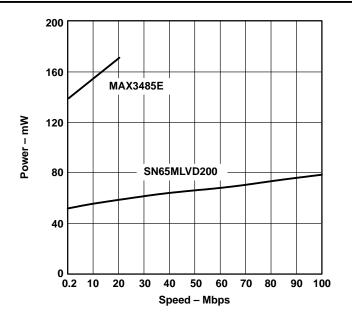


Figure 2. Power Versus Speed for SN65MLVD200 and MAX3485E

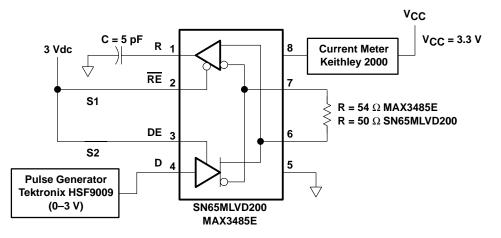


Figure 3. Test Setup

IMPORTANT NOTICE

Texas Instruments Incorporated and its subsidiaries (TI) reserve the right to make corrections, modifications, enhancements, improvements, and other changes to its products and services at any time and to discontinue any product or service without notice. Customers should obtain the latest relevant information before placing orders and should verify that such information is current and complete. All products are sold subject to TI's terms and conditions of sale supplied at the time of order acknowledgment.

TI warrants performance of its hardware products to the specifications applicable at the time of sale in accordance with TI's standard warranty. Testing and other quality control techniques are used to the extent TI deems necessary to support this warranty. Except where mandated by government requirements, testing of all parameters of each product is not necessarily performed.

TI assumes no liability for applications assistance or customer product design. Customers are responsible for their products and applications using TI components. To minimize the risks associated with customer products and applications, customers should provide adequate design and operating safeguards.

TI does not warrant or represent that any license, either express or implied, is granted under any TI patent right, copyright, mask work right, or other TI intellectual property right relating to any combination, machine, or process in which TI products or services are used. Information published by TI regarding third–party products or services does not constitute a license from TI to use such products or services or a warranty or endorsement thereof. Use of such information may require a license from a third party under the patents or other intellectual property of the third party, or a license from TI under the patents or other intellectual property of TI.

Reproduction of information in TI data books or data sheets is permissible only if reproduction is without alteration and is accompanied by all associated warranties, conditions, limitations, and notices. Reproduction of this information with alteration is an unfair and deceptive business practice. TI is not responsible or liable for such altered documentation.

Resale of TI products or services with statements different from or beyond the parameters stated by TI for that product or service voids all express and any implied warranties for the associated TI product or service and is an unfair and deceptive business practice. TI is not responsible or liable for any such statements.

Mailing Address:

Texas Instruments Post Office Box 655303 Dallas, Texas 75265

Copyright © 2002, Texas Instruments Incorporated